









# Master Switch S Three-phase



3:3 100-800 A





Service

# **HIGHLIGHTS**

- High reliability
- Hot Replacement
- 3- or 4-pole version
- Advanced communications

Installing a Master Switch static transfer switch provides additional resilience and protection from the disruption that can be caused by the failure of a single power

The result is the absolute protection of industrial utilities and critical information technology against power supply and load faults.

#### Operating principle

Master Switch guarantees a source of redundant power, allowing the load to be switched between to alternative and independent power sources. Switching can be automatic (when a supply source falls outside of acceptable tolerances) or manually done by an operator from the front panel or remotely.

#### Protection against power supply faults

If one of the two power sources falls outside tolerance levels, Master Switch will transfer the consumers to the second power source (switching is instantaneous if the two sources are in phase).

#### Protection against environmental disturbances

#### Overloads and load faults

In the event of an overload, the user can decide the level of intervention of the internal protection devices in order to block

the power supply. In the extreme case of a downstream short circuit, Master Switch disconnects the load in order to avoid jeopardising the operation of the other loads (i.e. in the event of poor selectivity of the protection devices).

#### Total microprocessor control

Microprocessor control logic ensures:

- · Fast and safe switching between power sources
- · Monitoring of all parameters via LCD display
- Constant monitoring of SCR operation
- Advanced remote diagnostics (RS232 and TCP/IP).

#### Redundant design

Power is supplied to the internal logic by two physically separate supply circuits that are fully independent and that can be replaced in "hot replacement" mode without causing power supply interruptions to the load. In the event that the power supplied by both sources fails, full system operation is guaranteed by the "Power Supply back up" function, which provides auxiliary power supply to the circuits from an external, independent power source. Master Switch is equipped with a dual redundant ventilation system known as: "fan redundance plus". Thanks to this feature, and in the unlikely event that two fans fail at the same time, those remaining would still be able to dissipate the heat generated at nominal load and with an ambient temperature of up to 40° C. Also the fans can be replaced in "hot replacement" mode, ensuring continuity

#### **Superior protection**

during the replacement operation.

In the event of an output short circuit, Master Switch blocks the transfer between the two power sources, eliminating the risk of propagating the short circuit and its effects to the other loads.

A back feed control circuit ensures the

automatic intervention of the protection devices when a return of power to one of the two Master Switch inputs is detected.

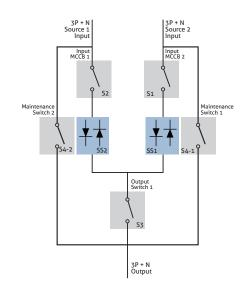
#### **Accessibility**

The layout of the moving components and parts is designed to ensure easy frontal access.

- power cable connections that are easily accessed with entry from below
- · boards housed in a dedicated area for rapid diagnosis / replacement
- · all parts subject to monitoring, maintenance and/or replacement.

#### **Advanced communications**

Master Switch provides information, measurements, statuses, and alarms via the LCD display. The STS is compatible with PowerShield<sup>3</sup> supervision and shutdown software for Windows operating systems 10, 8, 7, Hyper-V, 2016, 2012, and previous versions, Mac OS X, Linux, VMWare ESXi, Citrix XenServer and other Unix operating



# OPTIONS

#### **SOFTWARE** PowerShield<sup>3</sup>

#### **ACCESSORIES**

NETMAN 204 + Communication card adapter

MULTICOM 302 + Communication card adapter

MULTICOM 352

Communication card adapter

#### **PRODUCT ACCESSORIES** (ALL EX-WORK)

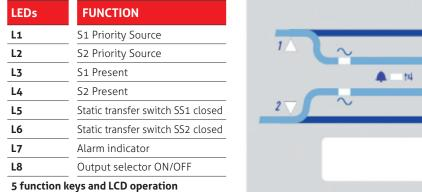
"No neutral on input" kit

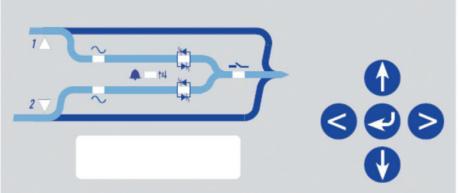
IP rating IP31

Power Supply Back-up

### DIMENSIONS

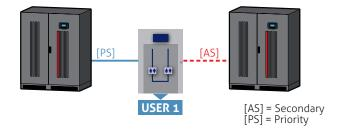






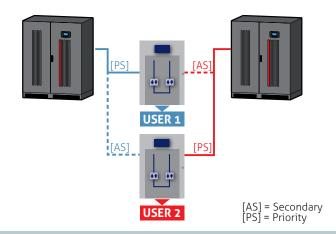
# MASTER SWITCH IN **REDUNDANT MODE**

The secondary power source [AS], although highly reliable, only powers the load in the event of a failure with the priority power source [PS], ensuring maximum redundancy and power quality to the loads.



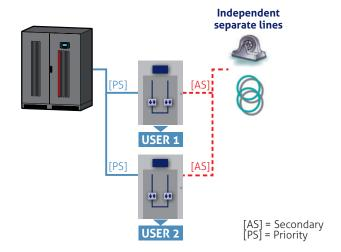
# MASTER SWITCH IN CROSS FEEDING MODE

The two sources power critical loads using Master Switches configured to selected one of the two power sources as the priority source [PS]. In case of a failure in one of two sources, the other will be able to supply power to all the loads connected to the system).



## MASTER SWITCH IN BACK-UP MODE

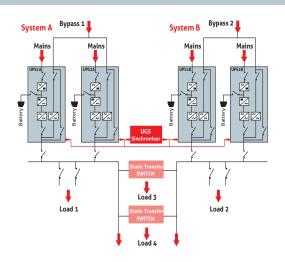
Master Switches power utilities via the priority energy source [PS]; the secondary energy source [AS] is made up of independent, separate power sources and to make up for any faults in the priority power source [PS].



# DYNAMIC DUAL BUS CONFIGURATION

The Riello UPS solution guarantees maximum reliability and ensures continuity of power supply under all operating conditions thanks to the UGS option that keeps the two systems, A and B, perfectly synchronised.

The flexibility of the UGS system ensures synchronism between the sources even when one of the two systems is not a Riello UPS model, but made by another manufacturer, or when the input sources are not from uninterruptible power supplies.



Pallet Jack

Moving the STS

